
MAKE: PIRATE ADVENTURE A MONTH OF HOLIDAY IDEAS




Ahoy there! If ye be lookin' to set sail on the seven seas, then ye be needin' a fierce pirate hat! Follow the instructions below, as best ye can, and you'll be lookin' better than ol' Jolly Roger himself!




WHAT YE NEEDS: A3 black paper (1 sheet), A4 white paper (1 sheet), masking tape, pencil, black marker, glue and scissors.



STEP 2: With the paper folded, cut along your line. Then cut along the fold to make two identical sections. Glue the outside edges of the hat together.



STEP 4: Cut a strip of black paper and tape across the inside of the hat.



STEP 1: Fold the A3 sheet of black paper in half long ways and draw the outline of the pirate hat with your pencil.



STEP 3: Draw a skull and crossbones onto a piece of white paper with the black marker. Cut it out and glue to the front of the hat.




STEP 5: Your fierce pirate hat is ready to wear.

TO DO: STORIES TO SHARE A MONTH OF HOLIDAY IDEAS



Yo ho ho, click on the images below and enter ye library card number to access some riproarin' stories about pirates from Story Box Library and Bolinda BorrowBox.



TITLE: My Pop is a Pirate AUTHOR: Damon Young

ILLUSTRATOR: Peter Carnavas

PUBLISHER: UQP


PERFORMED BY: Scott Edgar FORMAT: Story Box Video


TITLE: The Littlest Pirate
AUTHOR: Sherryl Clark
ILLUSTRATOR: Tom Jellett

PUBLISHER: Penguin Books Australia

PERFORMED BY: Paul Chequer

FORMAT: Story Box Video





TITLE: The Pirate's Mixed-up Voyage

AUTHOR: Margaret Mahy

PUBLISHER: Bolinda/Audible Audio

READ BY: Richard Mitchley FORMAT: eAudiobook

TITLE: Terry Deary's Pirate Tales

AUTHOR: Terry Deary

PUBLISHER: Bolinda/ Audible audio

READ BY: Toby Longworth

FORMAT: eAudiobook

